









Carrera Grande® Eco CF788

MODEL FEATURES

- 44", 54", 60" and 72" Blade Spans Available
- Blade Select Series Blades Sold Separately
- Premium DC EcoMotor
- **Energy Star Rated**
- Light Fixture Adaptable

- 6-Speed Wall Control with Receiver
- 4.5" Downrod













PERFORMANCE SPECIFICATIONS

Speed	Airflow	Electricity Airflow Use Efficiency		RPM	
Speed	Cubic Ft. Per Min.	Watts (Excl. Lights)	Cubic Ft. Per Min. Per Watt	Revolutions per Minute	
High	5984	33	180	130	
Low	2357	5	526	50	


Blac		Accepts	Amps	LED Specifications			
Pitch	:h	2.5" DR		Lumens	Watts	CRI	CCT (K)
16	0	N	0.53	N/A	N/A	N/A	N/A

			Manual/Remote Reverse Switch		Downrod Length	Motor Lead Lengths
W	6-Speed Vall Control	Y	Remote	N/A	4.5"	80"

ENERGYGUIDE INFORMATION

ENERGYGUIDE

Estimated **Yearly Energy Cost**



Cost Range of Similar Models (19" - 84")

- · Based on 12 cents per kWh and 6.4 hours use per day
- · Your cost depends on rates and use
- · Energy Use: 23 Watts

All estimates based on typical use, excluding lights

ftc.gov/energy

Airflow

4,284 Cubic Feet Per Minute · The higher the airflow, the more air the fan will move · Airflow Efficiency: 188 Cubic

Feet Per Minute Per Watt

Energy information listed above is a weighted average of High and Low speeds tested with the downrod supplied.



CARRERA GRANDE® ECO



::: LUMINANCEBRANDS



C. Shown in Venetian Bronze with 22" Honey Oak Blades (G54HO)

- A. CARRERA GRANDE® ECO OIL RUBBED BRONZE CF788ORB - Blade Select Series Blades (Sold Separately)
- B. CARRERA GRANDE® ECO BRUSHED STEEL² CF788BS - Blade Select Series Blades (Sold Separately)
- C. CARRERA GRANDE® ECO VENETIAN BRONZE
 CF788VNB Blade Select Series Blades (Sold Separately)
- D. CARRERA GRANDE® ECO GOLDEN ESPRESSO
 CF788GES Blade Select Series Blades (Sold Separately)

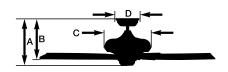


D. Shown in Golden Espresso with 25" Carved Hardwood Classic Vintage Black Blades (B90VBL) and Riley Light Fixture (LK180)



SHIPPING SPECIFICATIONS: Carton Weight: 20.00 LBS | Length: 15.00" | Width: 15.00" | Depth: 12.00"

Product Dimensions & Weight



- A. Total Fan Height: 14.5"
- B. Bottom of Blade to Ceiling: 13.0"
- C. Width of Housing: 13.4"

D. Width of Canopy: 7.1" Motor Size (mm): 165 DC Product Weight: 17.2 LBS

Included



6-Speed Wall Control with Receiver

Optional Controls



SR650³ 2-in-1 6-Speed

Remote Control



SR600³ 6-Speed Remote Control

BLADE SELECT BLADES



Recommended Accessories

Sold Separately

LED Light Fixtures

1) Energy Star testing completed with B78 blade series.
2) Damp Location rated for GES, SW, VNB, GRT & ORB finishes only. AP and BS finish not suitable for Damp Locations.
3) Controls are recommended for indoor use only.











Carrera Grande® Eco CF788

MODEL FEATURES

- 44", 54", 60" and 72" Blade Spans Available
- Blade Select Series Blades Sold Separately
- Premium DC EcoMotor
- **Energy Star Rated**
- Light Fixture Adaptable

- 6-Speed Wall Control with Receiver
- 4.5" Downrod













PERFORMANCE SPECIFICATIONS

Speed	Airflow	Electricity Airflow Use Efficiency		RPM	
Speed	Cubic Ft. Per Min.	Watts (Excl. Lights)	Cubic Ft. Per Min. Per Watt	Revolutions per Minute	
High	5984	33	180	130	
Low	2357	5	526	50	


Blade	Accepts	Amps	LED Specifications			
Pitch	2.5" DR		Lumens	Watts	CRI	CCT (K)
16°	N	0.53	N/A	N/A	N/A	N/A

		Manual/Remote Reverse Switch		Downrod Length	Motor Lead Lengths
6-Speed Wall Control	Y	Remote	N/A	4.5"	80"

ENERGYGUIDE INFORMATION

EMERGYGUIDE

Estimated **Yearly Energy Cost**



Cost Range of Similar Models (19" - 84")

- · Based on 12 cents per kWh and 6.4 hours use per day
- · Your cost depends on rates and use
- · Energy Use: 23 Watts

· The higher the airflow, the more air the fan will move · Airflow Efficiency: 188 Cubic

ftc.gov/energy

Airflow

4,284 Cubic Feet Per Minute

Feet Per Minute Per Watt

All estimates based on typical use, excluding lights Energy information listed above is a weighted average of

High and Low speeds tested with the downrod supplied.





F. Shown in Satin White with 22" Solid Wood Satin White Blades (B77SW)




G. Shown in Graphite with 22" Solid Wood Smokey Gray Blades (B78SMG)

- E. CARRERA GRANDE® ECO ANTIQUE PEWTER² CF788AP - Blade Select Series Blades (Sold Separately)
- F. CARRERA GRANDE® ECO SATIN WHITE CF788SW - Blade Select Series Blades (Sold Separately)
- G. CARRERA GRANDE® ECO GRAPHITE
 CF788GRT Blade Select Series Blades (Sold Separately)

SHIPPING SPECIFICATIONS: Carton Weight: 20.00 LBS | Length: 15.00" | Width: 15.00" | Depth: 12.00"

Product Dimensions & Weight



- A. Total Fan Height: 14.5"
- B. Bottom of Blade to Ceiling: 13.0"
- C. Width of Housing: 13.4"
- D. Width of Canopy: 7.1"Motor Size (mm): 165 DCProduct Weight: 17.2 LBS

Included



6-Speed
Wall Control
with Receiver

Optional Controls



SR650³ 2-in-1 6-Speed

Remote Control



SR600³ 6-Speed Remote Control

Recommended Accessories

Sold Separately



BLADE SELECT BLADES



LED Light Fixtures

1) Energy Star testing completed with B78 blade series.
2) Damp Location rated for GES, SW, VNB, GRT & ORB finishes only. AP and BS finish not suitable for Damp Locations.
3) Controls are recommended for indoor use only.