







NO-LIGHT OPTION

DIMMABLELED Light Fixture
(with Optional Control)

DUAL MOUNT





A. Shown in Antique Pewter with Timber Gray Blades and Opal Matte Glass Shade

Ashland CF717

MODEL FEATURES

- 52" Blade Span
- 5 Reversible Blades
- Light Fixture Uses 3 Medium Base
 6.5W A15 LED Bulbs
- No-Light Option

- Dual-Mount Feature
- 3-Speed Pull Chain Operation
- 4.5" Downrod





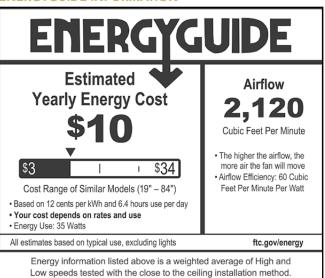
PERFORMANCE SPECIFICATIONS

Speed	Airflow	Electricity Use	Airflow Efficiency	RPM	
Speed	Cubic Ft. Per Min.	Watts Cubic Ft. Per (Excl. Lights) Min. Per Watt		Revolutions per Minute	
High	2998	55	55	165	
Low	1125	14	82	75	

Blade	Accepts	Amps	LED Specifications			
Pitch	2.5" DR		Lumens	Watts	CRI	CCT (K)
11.5°	N	0.5	600	6.5	80	3000

Control Included		Manual/Remote Reverse Switch		Downrod Length	Motor Lead Lengths
3-Speed Pull Chain	N	Manual	Y	4.5" & Dualmount	80"

ENERGYGUIDE INFORMATION











A. ASHLAND- ANTIQUE PEWTER CF717AP - Charcoal/Timber Gray Blades, Opal Matte Glass Shade

B. ASHLAND-SATIN WHITE CF717WSW - Satin White/Timber Gray Blades, Opal Matte Glass Shade

C. ASHLAND – OIL RUBBED BRONZE CF717ORB - Walnut/Dark Cherry Blades, Opal Matte Glass Shade

D. ASHLAND - BRUSHED STEEL CF717BS - Walnut/Dark Cherry Blades, Opal Matte Glass Shade



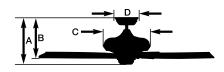


CONTINUE



SHIPPING SPECIFICATIONS: Carton Weight: 21.60 LBS | Length: 26.50" | Width: 13.75" | Depth: 10.00"

Product Dimensions & Weight



A. Total Fan Height: 17.0"/13.0"

B. Bottom of Blade to Ceiling: 9.5"/13.5"

C. Width of Housing: 12.0"

D. Width of Canopy: 5.3" Motor Size (mm): 153 x 17 Product Weight: 18.8 LBS

Optional Control



SW90 4-Speed Dual Slide Control



Ashland CF717

MODEL FEATURES

- 52" Blade Span
- 5 Reversible Blades
- Light Fixture Uses 3 Medium Base
 6.5W A15 LED Bulbs
- No-Light Option

- Dual-Mount Feature
- 3-Speed Pull Chain Operation
- 4.5" Downrod






PERFORMANCE SPECIFICATIONS

Speed	Airflow	Electricity Airflow Efficiency		RPM
Speed	Cubic Ft. Per Min.	Watts (Excl. Lights)	Cubic Ft. Per Min. Per Watt	Revolutions per Minute
High	2998	55	55	165
Low	1125	13.6	82	75

Blade	Accepts	cepts Amns			ifications	
Pitch	2.5" DR		Lumens	Watts	CRI	CCT (K)
11.5°	N	0.5	600	6.5	80	3000

			Manual/Remote Reverse Switch		Downrod Length	Motor Lead Lengths
3 P	B-Speed ull Chain	N	Manual	Y	4.5" & Dualmount	80"

ENERGYGUIDE INFORMATION









G. Shown in Polished Nickel with Light Gray Blades

E. ASHLAND-OIL RUBBED BRONZE

CF717AORB - Aged Oak/Natural Blades, Opal Matte Glass Shade

F. ASHLAND-BARBEQUE BLACK

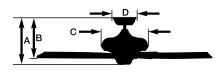
CF717BQ - Barbeque Black/Charcoal Blades, Opal Matte Glass Shade

G. **ASHLAND – POLISHED NICKEL**

CF717PN - Light Gray Blades, Opal Matte Glass Shade

SHIPPING SPECIFICATIONS: Carton Weight: 21.60 LBS | Length: 26.50" | Width: 13.75" | Depth: 10.00"

Product Dimensions & Weight



- A. Total Fan Height: 17.0"/13.0"
- B. Bottom of Blade to Ceiling: 9.5"/13.5"
- C. Width of Housing: 12.0"
- D. Width of Canopy: 5.3"Motor Size (mm): 153 x 17Product Weight: 18.8 LBS

Optional Control



SW90 4-Speed Dual Slide Control