











A. Shown in Oil Rubbed Bronze with Dark Cherry Blades

29" Northwind CF702

MODEL FEATURES

- 29" Blade Span
- 5 Reversible Blades
- Light Fixture Adaptable
- 3-Speed Pull Chain Operation
- 3.5" Downrod


PERFORMANCE SPECIFICATIONS

Speed	Airflow	Electricity Airflow Efficiency		RPM	
Specu	Cubic Ft. Per Min.	Watts (Excl. Lights)	Cubic Ft. Per Min. Per Watt	Revolutions per Minute	
High	3170	48	66	280	
Low	1623	10.1	161	125	

Blade	Accepts 2.5" DR	Amps	LED Specifications			
Pitch			Lumens	Watts	CRI	CCT (K)
22°	Y	0.5	N/A	N/A	N/A	N/A

		Manual/Remote Reverse Switch		Downrod Length	Motor Lead Lengths
3-Speed Pull Chain	N	Manual	N/A	3.5"	42"


ENERGYGUIDE INFORMATION



Energy information listed above is a weighted average of High and Low speeds.

29" NORTHWIND

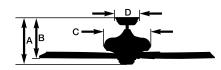




- A. 29" NORTHWIND OIL RUBBED BRONZE CF702ORB - Dark Cherry/Walnut Blades
- B. 29" NORTHWIND APPLIANCE WHITE CF702WW - Appliance White/Bleached Oak Blades

SHIPPING SPECIFICATIONS: Carton Weight: 13.00 LBS | Length: 17.25" | Width: 10.00" | Depth: 9.00"

Product Dimensions & Weight



- A. Total Fan Height: 10.8"
- B. Bottom of Blade to Ceiling: 10.5"
- C. Width of Housing: 9.0"
- D. Width of Canopy: 5.3"

Motor Size (mm): 153 x 10 Product Weight: 11.2 LBS

Optional Controls







SW46 SW90 4-Speed Fan & Light Dual Slide Control Slide Control

Recommended Accessories

Sold Separately



LED Light Fixtures