

INTEGRATED DIMMABLE LED Light Fixture

A. Shown in Oil Rubbed Bronze with Curved Solid Wood Coffee Blades and Opal Matte Shade

72" Dorian Eco CF515

MODEL FEATURES

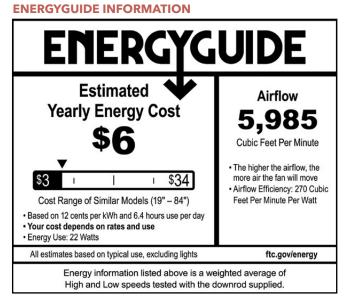
- 72" Blade Span
- 5 Curved Solid Wood Blades
- Premium DC EcoMotor
- Integrated Dimmable LED Light Fixture with Shatter-Resistant Opal Matte Shade

PERFORMANCE SPECIFICATIONS

Speed	Airflow	Electricity Use	Airflow Efficiency	RPM	
Specia	Cubic Ft. Per Min.	Watts (Excl. Lights)	Cubic Ft. Per Min. Per Watt	Revolutions per Minute	
High	7377	32	228	90	
Low	4409	7	653	50	

		Accepts					
Pitch	2.5" DR		Lumens	Watts	CRI	ССТ (К)	
	13°	N	0.5	1500	18	90	3000

		Manual/Remote Reverse Switch		Downrod Length	Motor Lead Lengths
6-Speed Wall Control	Y	Remote	Y	6"	80"



PREMIUM DC LED LIGHTING

MOTOR

6-Speed Wall Control with

Canopy Mount Receiver

6" Downrod





LUMINANCEBRANDS

B. Shown in Brushed Steel with Curved Solid Wood Charcoal Blades and Opal Matte Shade



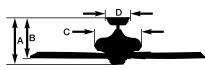
C. Shown in Brushed Steel with Curved Solid Wood Natural Blades and Opal Matte Shade

- A. 72" DORIAN ECO OIL RUBBED BRONZE CF515CO72ORB - Curved Solid Wood Coffee Blades, **Opal Matte Shade**
- B. 72" DORIAN ECO BRUSHED STEEL CF515CR72BS - Curved Solid Wood Charcoal Blades, Opal Matte Shade
- c. 72" DORIAN ECO BRUSHED STEEL CF515NA72BS - Curved Solid Wood Natural Blades, Opal Matte Shade
- D. Shown in Graphite with Curved Solid Wood Timber Gray Blades and Opal Matte Shade
- D. 72" DORIAN ECO GRAPHITE **CF515TM72GRT** - Curved Solid Wood Timber Gray Blades, Opal Matte Shade



SHIPPING SPECIFICATIONS: Carton Weight: 21.20 LBS | Length: 32.50" | Width: 18.50" | Depth: 10.25"

Product Dimensions & Weight



A. Total Fan Height: 13.5" B. Bottom of Blade to Ceiling: 12.5" C. Width of Housing: 10.2" D. Width of Canopy: 7.5" Motor Size (mm): 165 DC Product Weight: 14.9 LBS

Included



6-Speed Wall Control with Canopy Mount Receiver

Optional Control



SR600 6-Speed Remote Control

 (\mathbf{M})



LUMINANCEBRANDS





INTEGRATED DIMMABLE LED Light Fixture

E. Shown in Graphite with Curved Solid Wood Charcoal Blades and Opal Matte Shade

PREMIUM DC LED LIGHTING

MOTOR WARRANTY

72" Dorian Eco CF515

MODEL FEATURES

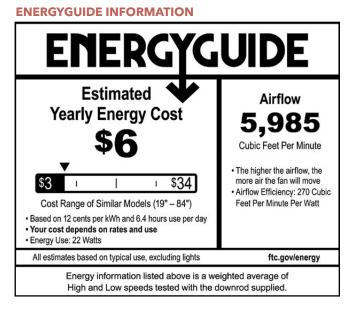
- 72" Blade Span
- 5 Curved Solid Wood Blades
- Premium DC EcoMotor
- Integrated Dimmable LED Light Fixture with ٠ Shatter-Resistant Opal Matte Shade

PERFORMANCE SPECIFICATIONS

Speed	Airflow	Electricity Use	Airflow Efficiency	RPM	
Specu	Cubic Ft. Per Min.	Watts (Excl. Lights)	Cubic Ft. Per Min. Per Watt	Revolutions per Minute	
High	7377	32	228	90	
Low	4409	7	653	50	

		Accepts			ifications		
Pitch	2.5" DR		Lumens	Watts	CRI	CCT (K)	
	13°	N	0.5	1500	18	90	3000

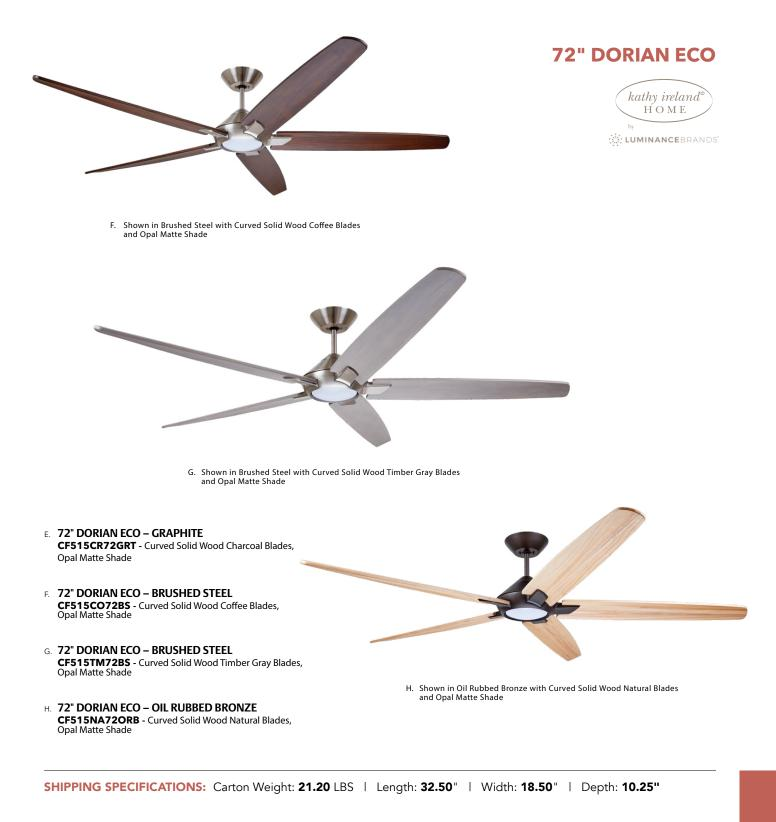
		Manual/Remote Reverse Switch		Downrod Length	Motor Lead Lengths
6-Speed Wall Control	Y	Remote	Y	6"	80"



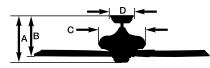
6-Speed Wall Control with

Canopy Mount Receiver

6" Downrod



Product Dimensions & Weight



A. Total Fan Height: 13.5"
B. Bottom of Blade to Ceiling: 12.5"
C. Width of Housing: 10.2"
D. Width of Canopy: 7.5"
Motor Size (mm): 165 DC
Product Weight: 14.9 LBS

Included



6-Speed Wall Control with Canopy Mount Receiver

Optional Control



SR600 6-Speed Remote Control

 (\mathbf{M})