











72" Dorian Eco CF515

MODEL FEATURES

- 72" Blade Span
- 5 Curved Solid Wood Blades
- Premium DC EcoMotor
- Integrated Dimmable LED Light Fixture with Shatter-Resistant Opal Matte Shade
- 6-Speed Wall Control with Canopy Mount Receiver
- 6" Downrod







PERFORMANCE SPECIFICATIONS

Speed	Airflow	Electricity Airflow Use Efficienc		RPM	
Opera.	Cubic Ft. Per Min.	Watts (Excl. Lights)	Cubic Ft. Per Min. Per Watt	Revolutions per Minute	
High	7377	32	228	90	
Low	4409	7	653	50	


Blade	Accepts	Amps	LED Specifications			
Pitch	2.5" DR		Lumens	Watts	CRI	ССТ (К)
13°	N	0.5	1500	18	90	3000

		Manual/Remote Reverse Switch		Downrod Length	Motor Lead Lengths
6-Speed Wall Control	Y	Remote	Y	6"	80"

ENERGYGUIDE INFORMATION

ENERGYGUIDE

Estimated Yearly Energy Cost



Cost Range of Similar Models (19" - 84")

- · Based on 12 cents per kWh and 6.4 hours use per day
- · Your cost depends on rates and use
- Energy Use: 22 Watts

Airflow 5,985

Cubic Feet Per Minute

- · The higher the airflow, the more air the fan will move
- · Airflow Efficiency: 270 Cubic Feet Per Minute Per Watt

All estimates based on typical use, excluding lights

ftc.gov/energy

Energy information listed above is a weighted average of High and Low speeds tested with the downrod supplied.



72" DORIAN ECO



B. Shown in Brushed Steel with Curved Solid Wood Charcoal Blades and Opal Matte Shade



C. Shown in Brushed Steel with Curved Solid Wood Natural Blades and Opal Matte Shade

- A. 72" DORIAN ECO OIL RUBBED BRONZE CF515CO72ORB - Curved Solid Wood Coffee Blades, Opal Matte Shade
- B. 72" DORIAN ECO BRUSHED STEEL **CF515CR72BS** - Curved Solid Wood Charcoal Blades, Opal Matte Shade
- C. 72" DORIAN ECO BRUSHED STEEL **CF515NA72BS** - Curved Solid Wood Natural Blades, Opal Matte Shade
- D. 72" DORIAN ECO GRAPHITE



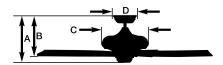
D. Shown in Graphite with Curved Solid Wood Timber Gray Blades and Opal Matte Shade

CF515TM72GRT - Curved Solid Wood Timber Gray Blades, Opal Matte Shade



SHIPPING SPECIFICATIONS: Carton Weight: 21.20 LBS | Length: 32.50" | Width: 18.50" | Depth: 10.25"

Product Dimensions & Weight



A. Total Fan Height: 13.5"

B. Bottom of Blade to Ceiling: 12.5"

C. Width of Housing: 10.2"

D. Width of Canopy: 7.5" Motor Size (mm): 165 DC Product Weight: 14.9 LBS

Included



6-Speed Wall Control with Canopy Mount Receiver

Optional Control



SR600 6-Speed Remote Control



72" Dorian Eco CF515

MODEL FEATURES

- 72" Blade Span
- 5 Curved Solid Wood Blades
- Premium DC EcoMotor
- Integrated Dimmable LED Light Fixture with Shatter-Resistant Opal Matte Shade
- 6-Speed Wall Control with Canopy Mount Receiver
- 6" Downrod







PERFORMANCE SPECIFICATIONS

Speed	Airflow	Electricity Use	Airflow Efficiency	RPM	
Special Control of the Control of th	Cubic Ft. Per Min.	Watts (Excl. Lights)	Cubic Ft. Per Min. Per Watt	Revolutions per Minute	
High	7377	32	228	90	
Low	4409	7	653	50	

	Accepts	Amps	LED Specifications			
Pitch	2.5" DR		Lumens	Watts	CRI	CCT (K)
13°	N	0.5	1500	18	90	3000

		Manual/Remote Reverse Switch		Downrod Length	Motor Lead Lengths
6-Speed Wall Control	Υ	Remote	Y	6"	80"

ENERGYGUIDE INFORMATION

ENERGYGUIDE Estimated Airflow **Yearly Energy Cost**

Cost Range of Similar Models (19" - 84")

- · Based on 12 cents per kWh and 6.4 hours use per day
- · Your cost depends on rates and use
- Energy Use: 22 Watts

5,985 **Cubic Feet Per Minute**

- · The higher the airflow, the more air the fan will move
- Airflow Efficiency: 270 Cubic Feet Per Minute Per Watt

ftc.gov/energy All estimates based on typical use, excluding lights Energy information listed above is a weighted average of High and Low speeds tested with the downrod supplied.



72" DORIAN ECO



F. Shown in Brushed Steel with Curved Solid Wood Coffee Blades and Opal Matte Shade



G. Shown in Brushed Steel with Curved Solid Wood Timber Gray Blades and Opal Matte Shade

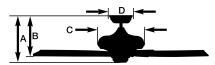
- E. 72" DORIAN ECO GRAPHITE CF515CR72GRT - Curved Solid Wood Charcoal Blades, Opal Matte Shade
- F. 72" DORIAN ECO BRUSHED STEEL CF515CO72BS - Curved Solid Wood Coffee Blades, Opal Matte Shade
- G. 72" DORIAN ECO BRUSHED STEEL CF515TM72BS - Curved Solid Wood Timber Gray Blades, Opal Matte Shade
- H. 72" DORIAN ECO OIL RUBBED BRONZE CF515NA72ORB - Curved Solid Wood Natural Blades, Opal Matte Shade



H. Shown in Oil Rubbed Bronze with Curved Solid Wood Natural Blades and Opal Matte Shade

SHIPPING SPECIFICATIONS: Carton Weight: 21.20 LBS | Length: 32.50" | Width: 18.50" | Depth: 10.25"

Product Dimensions & Weight



A. Total Fan Height: 13.5"

B. Bottom of Blade to Ceiling: 12.5"

C. Width of Housing: 10.2"

D. Width of Canopy: **7.5"** Motor Size (mm): **165 DC** Product Weight: **14.9** LBS

Included



6-Speed Wall Control with Canopy Mount Receiver

Optional Control



SR600 6-Speed Remote Control